



Insight into interregional cooperation

Petra Polaskova | Communication Adviser

Information Point East

SCINNOPOLI Final conference

8 November 2011, Györ



Summary

- 1. Reminder on the programme's context
- 2. Programme state of play
- 3. First programme achievements
- 4. Concluding words on SCINNOPOLI





1. Programme context





EU Cohesion and Regional Policy

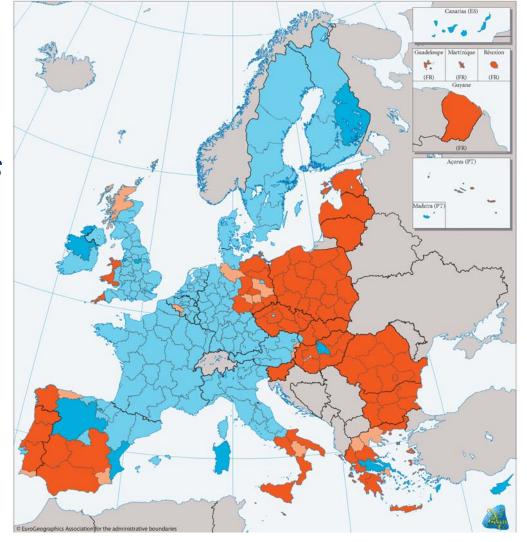
Reducing disparities



Phasing-out Regions

Phasing-in Regions

Competitiveness and Employment Regions







REGIONAL / NATIONAL PROGRAMMES

EU Cohesion and Regional Policy

Objective 1:

Convergence

81.54% **€ 282.8 billion**

Objective 2:

Regional Competitiveness and Employment

15.95% **€** 55 billion

Objective 3:

European Territorial Cooperation

2.52%

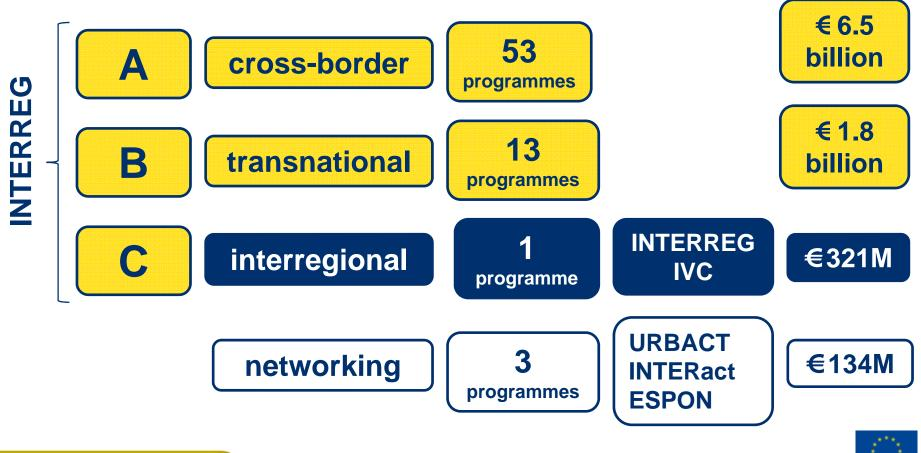
€8.7 billion





Objective 3: European Territorial Cooperation

INTERREG: 3 strands and 67 different programmes





INTERREG IVC main features

Eligible area:

- EU 27
- Switzerland & Norway

ERDF funding: €300 m

2 priorities

- Innovation & knowledge economy
- Environment and risk prevention

2 types of interventions

- Regional Initiative Project
- Capitalisation Project







INTERREG IVC

'Learning by sharing'

allows local and regional policy-makers to access the experience of others in Europe facing similar issues in order to renew their practices / strategies / policies



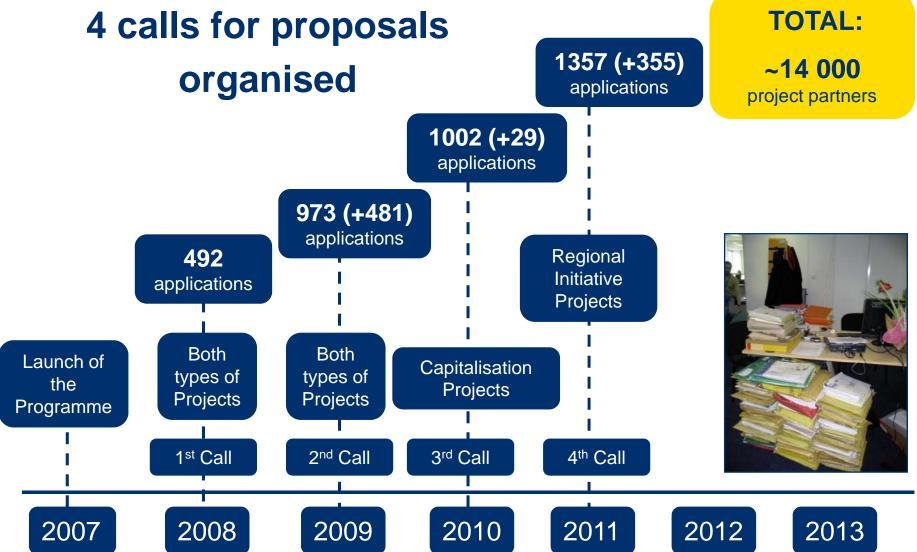


2. Programme state of play



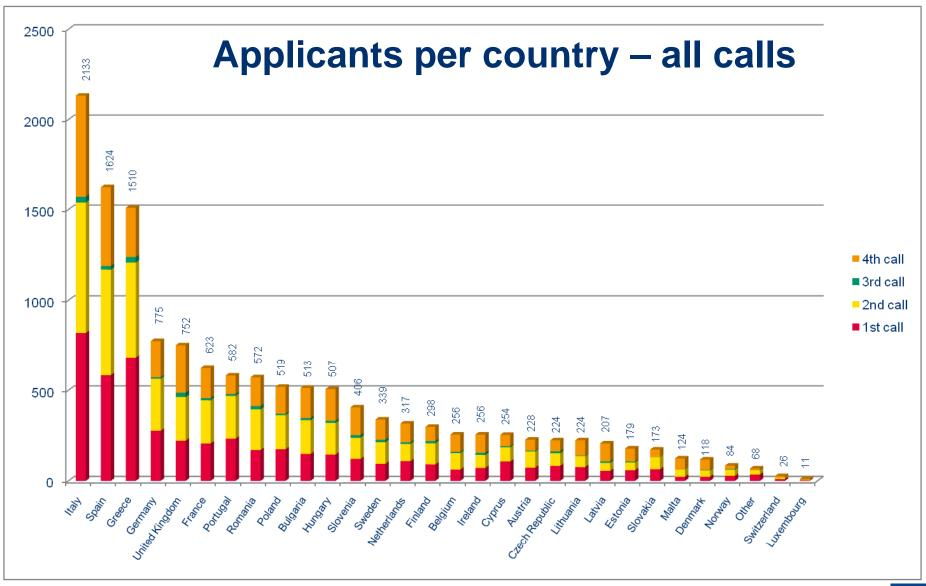
2. Programme state of play

















Approved Projects





122 projects

71 projects in priority 151 projects in priority 2

1 332
partners

82% of EU NUTS 2 regions represented

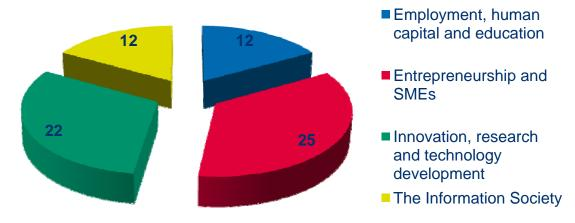




2. Programme state of play

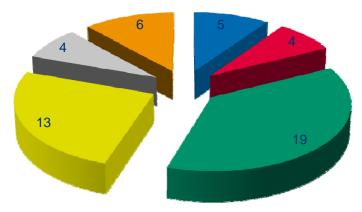


1: Innovation and the knowledge economy



2: Environment and risk prevention





71 projects

- Biodiversity and preservation of natural heritage (including air quality)
- Cultural heritage and landscape
- Energy and sustainable transport
- Natural and technological risks (including climate change)
- Waste management





Programme new development

'Capitalisation at programme level'

to better exploit the knowledge resulting from projects working on a similar topic

up to **12 topics** covered

ageing population

cultural industries

sustainable transport

entrepreneurship

climate change

renewable energy

Approved in June 2011 by the Monitoring Committee with a start planned in 2012





3. First programme achievements





Results of the 41 first call projects

35
Regional

Initiative projects

Capitalisation projects

50
national/regional/local policies improved

1,639
staff members
with increased
capacity

Exchange of experience results in

23

'spin off' activities

42 Priority I

INNOVATION

8
Priority II
ENVIRONMENT

1,121 good practices

identified

29 sucesfully transfered

12% of policies addressed are improved (50 out of 423) Capitalisation projects

66%

of policies addressed are improved (34 out of 56)

SCINNOPOLI Final conference – 8 November



Examples of transfer under Priority 1

Project: Practice:



'Summer entrepreneur' – Stimulate entrepreneurial mindset among young people through the creation of their own business during summer vacation





From: Mid Sweden region

To: Flevoland region (NL)







Examples of transfer under Priority 2

Project: Practice:



'Walk to school' – Encourage school children to walk to school rather than travel by car







From:
Borrough of Bromley (UK)

To: Frankfurt am Main (DE)



3. Programme achievements



Example of policy improvements (INNOVATION)

Sub-theme: Information society

Project:



Partner concerned:

Bologna Municipality (IT)

Policy improved:

Revision of the Emilia Romagna Regional Telematic Plan 2011-2013 which now includes the 'Guidelines for Local Wireless Communities' coming from PIKE





1st call Capitalisation Projects: financial commitment

Achievements of the first call Capitalisation Projects

Projects	IVC ERDF spent (EUR)	Leverage effect	Amount dedicated to the implementation of practices (EUR)
B3 Regions	1,525,947	x 307	= 468,612,500
ERIK ACTION	1,418,440	x 17	= 24,561,200
ESF6 CIA	935,661	x 55	= 51,300,000
ICHNOS PLUS	734,183	x 0.9	= 687,800
PIKE	1,146,295	x 6	= 7,272,900
RAPIDE	1,194,558	x 18	= 21,210,460
TOTAL	6,955,084	x 82	573,644,800
TOTAL (without B3 Regions)	5,429,137	x 19	105,032,300





4. SCINNOPOLI

SCANNING INNOVATION POLICY IMPACT





Scanning innovation policy

The only project in IVC

Some tangible results already achieved (based on PR2)

- 20 staff members with increased capacity
- 9 action plans developed(3 by Convergence regions)
- Awareness raising of regional/local stakeholeders
- On-going work to improve regional/local policies

A partnership of clear interest

- Although only a few public authorities directly involved, the relevance of partners is demonstrated (+ MA support)
- 9 partners from 8 Member States (MS) representing all corners of Europe, including 2 new MS (HU, PL)





Thank you for your attention!

